OpenSSLNTRU: Faster post-quantum TLS key exchange

Daniel J. Bernstein^{1,2}, Billy Bob Brumley³, Ming-Shing Chen², and Nicola Tuveri³
authorcontact-opensslntru@box.cr.yp.to

¹Department of Computer Science, University of Illinois at Chicago, Chicago, IL 60607-7045, USA

²Ruhr University Bochum, Bochum, Germany

³Tampere University, Tampere, Finland

Abstract

Google's CECPQ1 experiment in 2016 integrated a post-quantum key-exchange algorithm, newhope1024, into TLS 1.2. The Google-Cloudflare CECPQ2 experiment in 2019 integrated a more efficient key-exchange algorithm, ntruhrss701, into TLS 1.3.

This paper revisits the choices made in CECPQ2, and shows how to achieve higher performance for post-quantum key exchange in TLS 1.3 using a higher-security algorithm, sntrup761. Previous work had indicated that ntruhrss701 key generation was much faster than sntrup761 key generation, but this paper makes sntrup761 key generation much faster by generating a *batch* of keys at once.

Batch key generation is invisible at the TLS protocol layer, but raises software-engineering questions regarding the difficulty of integrating batch key exchange into existing TLS libraries and applications. This paper shows that careful choices of software layers make it easy to integrate fast post-quantum software, including batch key exchange, into TLS with minor changes to TLS libraries and no changes to applications.

As a demonstration of feasibility, this paper reports successful integration of its fast sntrup761 library, via a lightly patched OpenSSL, into an unmodified web browser and an unmodified TLS terminator. This paper also reports TLS 1.3 handshake benchmarks, achieving more TLS 1.3 handshakes per second than any software included in OpenSSL.

1 Introduction

The urgency of upgrading TLS to post-quantum encryption has prompted a tremendous amount of work. There were already 69 proposals for post-quantum cryptography (PQC) submitted to NIST's Post-Quantum Cryptography Standardization Project in 2017, including 49 proposals for post-quantum encryption. Each proposal included complete software implementations of the algorithms for key generation, encryption, and decryption. Given the cryptographic agility of TLS, one might imagine that TLS software can simply pick a post-

quantum algorithm and use it. Constraints that make this more difficult than it sounds include the following:

- Performance: Post-quantum algorithms can send much more data than elliptic-curve cryptography (ECC), and can take many more CPU cycles. Performance plays a "large role" [27] in the NIST standardization project.
- Integration: Many assumptions about how cryptography works are built into the TLS protocol and existing TLS software. These range from superficial assumptions about the sizes of objects to more fundamental structural assumptions such as the reliance of TLS 1.3 upon "Diffie—Hellman"—a key-exchange data flow not provided by any of the proposals for NIST standardization.
- Security: 30 of the 69 proposals were broken by the end of 2019 [9]. New attacks continue to appear: e.g., [6] uses under a single second of CPU time to break any ciphertext sent by the "Round2" lattice-based proposal.

In July 2020, the NIST project began its third round [1], selecting 4 "finalist" and 5 "alternate" encryption proposals to consider for standardization at the end of the round and after a subsequent round. Meanwhile, there have been various experiments successfully integrating post-quantum encryption systems into TLS. The proposals that have attracted the most attention, and that are also the focus of this paper, are "small" lattice proposals. These include

- three of the finalist proposals (Kyber [4], NTRU [17], and SABER [5]), although NIST says it will standardize at most one of these three;
- one of the alternate proposals (NTRU Prime);
- the newhope1024 algorithm [2] used inside Google's CECPQ1 experiment in 2016; and
- the ntruhrss701 algorithm (a variant of one of the algorithms in the NTRU proposal) used inside the Google-Cloudflare CECPQ2 experiment in 2019.

These are called "small" because they use just a few kilobytes for each key exchange—much more traffic than ECC, but much less than many other post-quantum proposals.

Table 1: Cryptographic features of the post-quantum components of CECPQ2 (previous work) and OpenSSLNTRU (this paper). Core-SVP in the table is pre-quantum Core-SVP (see [12, Section 6]); post-quantum Core-SVP has 10% smaller exponents. See [13] regarding cyclotomic concerns. The ntruhrss701 cycle counts are from supercop-20210423 [10] on hiphop (Intel Xeon E3-1220 V3). The sntrup761 cycle counts are old→new, where "old" shows the best sntrup761 results before our work and "new" shows results from this paper's freely available software; Appendix A presents the slight enc and dec speedups, and Section 3 presents the large keygen speedup.

	CECPQ2	OpenSSLNTRU
cryptosystem	ntruhrss701	sntrup761
key+ciphertext bytes	2276	2197
keygen cycles	269191	814608→ 156317
enc cycles	26510	48892→ 46914
dec cycles	63375	59404→ 56241
Core-SVP security	2136	2153
cyclotomic concerns	yes	no

1.1 Contributions of this paper

This paper introduces OpenSSLNTRU, an improved integration of post-quantum key exchange into TLS 1.3. OpenSSLNTRU improves upon the post-quantum portion of CECPQ2 in two ways: **key-exchange performance** and **TLS software engineering**. These are linked, as explained below. OpenSSLNTRU offers multiple choices of key sizes; for concreteness we emphasize one option, sntrup761 [12], to compare to CECPQ2's ntruhrss701.

Each of ntruhrss701/sntrup761 is a "key-encapsulation mechanism" (KEM) consisting of three algorithms: a key-generation algorithm generates a public key and a corresponding secret key; an "encapsulation" algorithm, given a public key, generates a ciphertext and a corresponding session key; a "decapsulation" algorithm, given a secret key and a ciphertext, generates the corresponding session key. The key exchange at the beginning of a TLS session involves one keygen, one enc, and one dec. Before our work, both KEMs already had software optimized for Intel Haswell using AVX2 vector instructions; keygen was $3.03 \times$ slower for sntrup761 than for ntruhrss701, making total keygen+enc+dec $2.57 \times$ slower.

One can remove keygen cost by reusing a key for many TLS sessions (see Section 2.5.2). This paper instead directly addresses the speed problem with sntrup761 key generation, by making sntrup761 key generation much faster. Our sntrup761 software outperforms the latest ntruhrss701 software, and at the same time sntrup761 has a higher security level than ntruhrss701. See Table 1.

The main bottleneck in sntrup761 key generation is computation of certain types of inverses. This paper speeds up those inversions using "Montgomery's trick", the simple idea

of computing two independent inverses 1/a and 1/b as br and ar respectively, where r = 1/ab. Repeating this trick converts, e.g., 32 inversions into 1 inversion plus 93 multiplications.

This paper generates a batch of 32 independent keys, combining independent reciprocals across the batch. This batch size is large enough for inversion time to mostly disappear, and yet small enough to avoid creating problems with latency, cache misses, etc. We designed new algorithms and software to optimize sntrup761 multiplications, since the multiplications used previously were "big×small" multiplications while Montgomery's trick needs "big×big" multiplications; see Section 3.

A new key sent through TLS could have been generated a millisecond earlier, a second earlier, or a minute earlier; this does not matter for the TLS *protocol*. However, for TLS *software*, batching keys is a more interesting challenge, for two reasons. First, key generation is no longer a pure stateless subroutine inside one TLS session, but rather a mechanism sharing state across TLS sessions. Second, the TLS software ecosystem is complicated (and somewhat ossified), with many different applications using many different libraries, so the same state change needs to be repeated in many different pieces of TLS software.

To address the underlying problem, this paper introduces a new choice of software layers designed to decouple the fast-moving post-quantum software ecosystem from the TLS software ecosystem. The point of these layers is that optimization of post-quantum software does not have to worry about any of the complications of TLS software, and vice versa. As a case study demonstrating the applicability of these layers, this paper describes successful integration of its new sntrup761 library, including batch key generation, into an existing web browser communicating with an existing TLS terminator, using OpenSSL on both ends. This demo involves no changes to the web browser, no changes to the TLS terminator, and very few changes to OpenSSL.

The integration of OpenSSLNTRU into TLS means that, beyond microbenchmarks, we can and do measure full TLS handshake performance. The bottom line is that, in a controlled and reproducible end-to-end lab experiment, sntrup761 completes more sessions per second than commonly deployed pre-quantum NIST P-256, and even completes more sessions per second than commonly deployed pre-quantum X25519 (see Section 4.4). This remains true even when we replace sntrup761 with higher-security sntrup857.

2 Background

2.1 Polynomial rings in NTRU Prime

Streamlined NTRU Prime [12], abbreviated sntrup, uses arithmetic in finite rings $\mathcal{R}/3 = (\mathbb{Z}/3)[x]/(x^p-x-1)$ and $\mathcal{R}/q = (\mathbb{Z}/q)[x]/(x^p-x-1)$, where $\mathcal{R} = \mathbb{Z}[x]/(x^p-x-1)$.

The parameters p, q are chosen so that \mathcal{R}/q is a field.

Short means the set of polynomials in \mathcal{R} that are **small**, meaning all coefficients in $\{-1,0,1\}$, and **weight** w, meaning that exactly w coefficients are nonzero, where w is another parameter. The parameters (p,q,w) are (653,4621,288), (761,4591,286), (857,5167,322) for the KEMs sntrup653, sntrup761, sntrup857 respectively.

2.2 Montgomery's trick for batch inversion

In this section, we review Montgomery's trick for batch inversion [24] as applied to many inputs. The algorithm batchInv takes n elements (a_1, a_2, \ldots, a_n) in a ring, and outputs their multiplicative inverses $(a_1^{-1}, a_2^{-1}, \ldots, a_n^{-1})$. Montgomery's trick for batch inversion proceeds as follows:

1. Let $b_1 = a_1$ and compute $b_i = a_i \cdot b_{i-1}$ for i in $(2, \dots, n)$. After n-1 multiplications, we obtain

$$(b_1,b_2,\ldots,b_n)=(a_1,a_1\cdot a_2,a_1\cdot a_2\cdot a_3,\ldots,\prod_{i=1}^n a_i)$$
.

2. Compute the single multiplicative inverse

$$t_n = b_n^{-1} = (\prod_{i=1}^n a_i)^{-1}$$
.

3. Compute $c_i = t_i \cdot b_{i-1}$ and $t_{i-1} = t_i \cdot a_i$ for i in $(n, \dots, 2)$. After 2n-2 multiplications, we have two lists

$$(c_n,\ldots,c_2)=(a_n^{-1},\ldots,a_2^{-1})$$
 and
$$(t_{n-1},\ldots,t_2,t_1)=((\prod_{i=1}^{n-1}a_i)^{-1},\ldots,(a_1\cdot a_2)^{-1},a_1^{-1})$$
.

4. Output $(a_1^{-1}, a_2^{-1}, \dots, a_n^{-1})$.

In summary, the algorithm uses 3n-3 multiplications and one inversion to compute n inverses.

2.3 NTT-based multiplication

This section reviews techniques for polynomial multiplication commonly used in lattice-based cryptography. We adopt terminology from [7].

The number theoretic transform (NTT) algorithm maps an element in a polynomial ring into values by lifting the ring element to a polynomial and evaluating the polynomial on a particular set. An NTT-based multiplication algorithm applies NTTs to two input elements in the polynomial ring, performs component-wise multiplication for the transformed values, and applies an inverse NTT, converting the multiplied values back to the product in the same form of inputs.

Computing a size-n NTT, where n is a power of 2, comprises $\log_2 n$ stages of the radix-2 FFT trick. Given a polynomial ring $(\mathbb{Z}/q)[x]/(x^n-b^2)$ where $b \in \mathbb{Z}/q$, the FFT trick maps elements in $(\mathbb{Z}/q)[x]/(x^n-b^2)$ to $((\mathbb{Z}/q)[x]/(x^{n/2}-b)) \times ((\mathbb{Z}/q)[x]/(x^{n/2}+b))$. Due to the Chinese remainder

theorem (CRT), the mapping is invertible when 2b is invertible. Specifically, let $f = f_0 + f_1x + \cdots + f_{n-1}x^{n-1} \in (\mathbb{Z}/q)[x]/(x^n - b^2)$. The trick maps f to

$$(f \bmod (x^{n/2} + b) , f \bmod (x^{n/2} - b))$$

$$= ((f_0 - bf_{n/2}) + \dots + (f_{n/2-1} - bf_{n-1})x^{n/2-1},$$

$$(f_0 + bf_{n/2}) + \dots + (f_{n/2-1} + bf_{n-1})x^{n/2-1})$$

with n multiplications by b, n/2 additions, and n/2 subtractions. Setting b=1, by recursively applying the FFT trick, an NTT transforms f into a list $\hat{f}=(\hat{f}_0,\ldots,\hat{f}_j,\ldots,\hat{f}_{n-1})\in (\mathbb{Z}/q)^n$ where $\hat{f}_j=f \mod (x-\psi^j)=\sum_{i=0}^{n-1}f_i\psi^{ij}$, and $\psi\in \mathbb{Z}/q$ is a primitive n-th root of unity, i.e., $\psi^{n/2}=-1$.

When \mathbb{Z}/q lacks appropriate roots of unity, Schönhage's trick [31] manufactures them by introducing an intermediate polynomial ring. Given $f \in (\mathbb{Z}/q)[x]/(x^{2mn}-1)$, the trick first introduces a new variable $y=x^m$ and maps f from $(\mathbb{Z}/q)[x]/(x^{2mn}-1)$ to $((\mathbb{Z}/q)[x][y]/(y^{2n}-1))/(x^m-y)$. Then, it lifts f to $(\mathbb{Z}/q)[x][y]/(y^{2n}-1)$, which is a polynomial in variable y with coefficients in $(\mathbb{Z}/q)[x]$. Since the coefficients of f are polynomials with degree less than f0, it is safe to map them to $(\mathbb{Z}/q)[x]/(x^{2m}+1)$ such that coefficient multiplication needs no reduction by f0. Now f1. Now f2 (f3 (f3 (f3 (f4)) is a primitive f3 (f4). Now f5 (f4) is a primitive f6 (f6) in the coefficient multiplication needs no reduction by f6 (f7) is a primitive f8 (f8).

Nussbaumer's trick [28] is another method to manufacture roots of unity. Given $f \in (\mathbb{Z}/q)[x]/(x^{2mn}-1)$, the trick maps f to $((\mathbb{Z}/q)[y]/(y^{2n}+1))[x]/(x^m-y)$, lifts to $((\mathbb{Z}/q)[y]/(y^{2n}+1))[x]$, and maps to $((\mathbb{Z}/q)[y]/(y^{2n}+1))[x]/(x^{2n}-1)$ for $n \ge m$. As noted in [7], Nussbaumer's trick sometimes uses slightly smaller ring extensions than Schönhage's trick, but Schönhage's trick is more cachefriendly, since it uses contiguous data in x.

2.4 The AVX2 instruction set

Since NIST specified Intel Haswell CPU as its highest priority platform for performance evaluation [26], we optimize sntrup for the Haswell architecture in this work.

Specifically, we target the Advanced Vector Extensions 2 (AVX2) instruction set. AVX is a single-instruction-multiple-data (SIMD) instruction set in modern (decade or less) x86 CPUs. It provides sixteen 256-bit ymm registers; each ymm register splits into two 128-bit xmm lanes. The instruction set treats data in ymm registers as lanes (independent partitions) of 32×8 -bit, 16×16 -bit, 8×32 -bit, etc.; every instruction operates simultaneously on the partitioned data in the ymm registers. In 2013, the Haswell architecture extended AVX to AVX2 for enhanced integer operations.

2.5 Related works

2.5.1 NTT-based multiplication in other PQC finalists

Among the lattice based KEM of NIST's finalists, Kyber [4] operates in a radix-2 NTT friendly polynomial ring and implements NTT-based multiplication in the proposal. SABER [5] and NTRU [17] operate in polynomial rings with a power-of-two modulus which are considered NTT-unfriendly. The earlier implementations of two schemes used a combination of Toom-4 and Karatsuba based polynomial multiplication.

Recently, [18] showed that NTT-based multiplication outperforms previous Toom-Cook multiplication for implementing NTT-unfriendly SABER and most parameters of NTRU. To use NTT-based multiplication in an NTT-unfriendly ring, they raise the coefficients to a combination of several NTT-friendly polynomial rings, perform several NTT-based multiplications, and map back to original ring with CRT. For NTRU on the AVX2 platform, they reported significant improvement for parameters with polynomials of degree greater then 700. For Saber, they also reported a pronounced performance gain although the degree of polynomials are only 255. It is because the matrix-vector multiplication allows them to save the input NTT transforms for the elements in the common vector which performs inner products with different rows in the matrix.

2.5.2 Integrating cryptographic primitives

Related to OpenSSLNTRU, several previous works studied integrations between post-quantum implementation and real world applications and protocols.

The Open Quantum Safe (OQS) project [34] includes a library of quantum-resistant cryptographic algorithms, and prototype integrations into protocols and applications. It also includes (and requires) a fork of the OpenSSL project. Conversely, in our contribution we apply a minimal patchset, striving to maintain API and ABI compatibility with the OpenSSL version available to the end-users. This avoids the need of recompiling existing applications to benefit from the new library capabilities. While [34] focused primarily on key agreement, the OOS OpenSSL fork does also support signatures and certificates using post-quantum algorithms, and their negotiation in TLS. See [29] for a study, conducted using OQS, benchmarking post-quantum TLS authentication. We also note that the end-to-end experiment we present in this paper is limited to one candidate and two sets of parameters (sntrup761 and sntrup857), while the OQS project provides implementations for all finalists.

Similarly, the PQClean project [22] collects a number of implementations for the candidates. However, it does not aim to include integration into higher-level applications or protocols.

CECPQ2 actually included two experiments: CECPQ2a used ntruhrss701, while CECPQ2b used an isogeny-based proposal. Compared to ntruhrss701, the isogeny-based proposal had smaller keys and smaller ciphertexts, but used much

more CPU time, so it outperformed CECPQ2a only on the slowest network connections.

In general, the importance of a few kilobytes depends on the network speed and on how often the application creates new TLS sessions. A typical multi-megabyte web page is unlikely to notice a few kilobytes, even if it retrieves resources from several TLS servers. A session that encrypts a single DNS query is handling far less data, making the performance of session establishment much more important. Similar comments apply to CPU time.

Schwabe, Stebila, and Wiggers [32] present an alternative to the TLS 1.3 handshake to solve both key exchange and authentication using post-quantum KEM. In contrast, for our experiment we aimed at full compatibility with the TLS 1.3 ecosystem, focusing exclusively on the key exchange. This ensures post-quantum confidentiality, but does not address the post-quantum authentication concerns. Therefore, showcasing how at the protocol level our experiment does not alter the TLS 1.3 message flow, in Figure 1 we only highlight the cryptographic operations and material involved in the key exchange—carried in the ClientHello and ServerHello messages—while keys and signatures used for authentication—as part of the Certificate and CertificateVerify messages—do not address post-quantum concerns.

Our approach to OpenSSL integration via an ENGINE module is based on the methodology suggested in [36], where the authors instantiated libsuola. In this context, an ENGINE module is a a dynamically loadable module. Using a dedicated API, such a module is capable of injecting new algorithms or overriding existing ones. The implementations it provides can be backed by a hardware device, or be entirely software based. Our new ENGINE, engNTRU, builds upon libbecc [15], which is itself derived from libsuola. Both previous works applied the ENGINE framework to integrate alternative ECC implementations. The latter is particularly close to engNTRU, as it also featured a transparent mechanism to handle batch key generation. Section 4.2 details how engNTRU evolved from these works and the unique features it introduces.

Shacham and Boneh [33] integrated RSA batching to improve SSL handshake performance already in 2001. However, their methodology required integrating changes directly in the server application. In contrast, OpenSSLNTRU acts on the middleware level, transparent to client and server applications.

Comparison table. Based on the previous discussions in this section, Table 2 compares select TLS integration experiments regarding post-quantum algorithms.

The "Hybrid" criterion tracks approaches that simultaneously protect the key agreement with "traditional" (usually ECC) and post-quantum encryption (see, e.g., [14, 35]). This paper does not make recommendations for or against hybrids; our performance and software-engineering contributions are equally applicable to hybrid and non-hybrid scenarios. Figure 1 illustrates how any NIKE system can be transformed

Table 2: Comparison of select TLS integration experiments.

	OQS	CECPQ2	KEMTLS	OpenSSLNTRU
Hybrid ¹	opt. ⁷	yes	no	no
PFS ²	yes	yes	yes	yes
PQ-sec. key agmt. ³	yes	yes	yes	yes
PQ-sec. auth.4	opt.	no	yes	no
TLS 1.3 compat. ⁵	yes	yes	no	yes
Binary compat. ⁶	no	no	no	yes

- ¹ Key-agreement uses ECC and post-quantum encryption.
- ² Key-agreement provides Perfect Forward Secrecy.
- ³ Post-quantum security over TLS key agreement.
- ⁴ Post-quantum security over TLS authentication, inherently limited by access to PQ PKI.
- ⁵ Requires no breaking changes to the TLS 1.3 message flow.
- ⁶ ABI compatible, to easily integrate into the existing software ecosystem.
- ⁷ [34] presents experimental results for both post-quantum and hybrid KEMs. Using the OQS fork of OpenSSL, the choice of supported KEMs and order of preference is left to developers and system administrators.

into an equivalent KEM construction; a protocol that supports key exchange via KEM can support hybrid handshakes by simply composing two or more underlying KEMs to obtain a hybrid KEM.

The "PFS" criterion tracks approaches that provide the traditional notion of Perfect Forward Secrecy w.r.t. the key agreement phase of the handshake. Different experiments take post-quantum security into consideration at different cryptosystem components, tracked by the "key agreement" and "authentication" criteria. The latter comes with the caveat that the extent to which PQ authentication is achieved is inherently limited by access to a fully post-quantum Public Key Infrastructure (PKI). In the specific case of the Internet Web PKI, client and server need to share a chain of certificates up to a common root of trust, entirely signed with PQ algorithms. Some experiments require breaking changes to the TLS 1.3 message flow, depicted in Figure 1; "compatibility" tracks this criterion. Lastly, our work is the only experiment we are aware of that achieves ABI compatibility ("Binary") to easily integrate into the existing software ecosystem.

3 Batch key generation for sntrup

This section presents batch key generation for sntrup and its optimization. Section 3.1 shows the batch key generation algorithm with Montgomery's inversion-batching trick. Section 3.2 and Section 3.3 present our polynomial multiplication and its optimization in $(\mathbb{Z}/3)[x]$ and $(\mathbb{Z}/q)[x]$, respectively. Section 3.4 shows the benchmark results.

3.1 Batch key generation

The sntrup key generation algorithm KeyGen outputs an sntrup key pair. It proceeds as follows:

1. Generate a uniform random small element $g \in \mathcal{R}$. Repeat this step until g is invertible in $\mathcal{R}/3$.

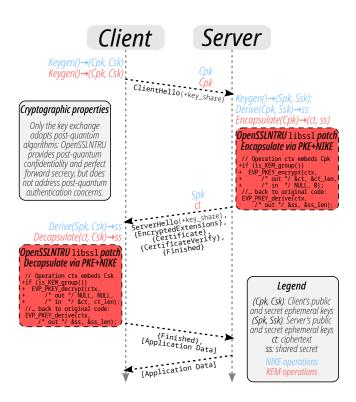


Figure 1: Overview of a full TLS 1.3 handshake. In OpenSSLNTRU, the traditional NIKE operations are replaced with KEM operations. Besides dedicated NamedGroup codepoints, this is transparent to TLS 1.3 messages as key_share payloads are opaque. As OpenSSL 1.1.1 does not offer an API for KEM operations, our patch uses the described PKE+NIKE workaround when one of the supported KEM groups is negotiated.

- 2. Compute 1/g in $\mathcal{R}/3$.
- 3. Generate a uniform random $f \in Short$.
- 4. Compute h = g/(3f) in \mathcal{R}/q .
- 5. Output (h, (f, 1/g)) where h is the public key and $(f, 1/g) \in \text{Short} \times \mathcal{R}/3$ is the secret key.

Algorithm 1 (BatchKeyGen) batches sntrup key generation. We use two lists for storing n batches of $g \in \mathcal{R}$ and $f \in Short$, then process the n batches of computation in one subroutine. The key idea is to replace the 2n inversions by two batchInv for $\mathcal{R}/3$ and \mathcal{R}/q , respectively. As seen in Section 2.2, batchInv turns n inversions into 3n-3 multiplications and one inversion. Considering performance, ring multiplication then becomes the critical part. Hence, Section 3.2 and Section 3.3 present optimized ring multiplication implementations, used in batchInv.

Another difference is the invertibility check in $\mathcal{R}/3$ for the element g. Previous NTRU Prime software checks invertibility as a side effect of computing 1/g with a constant-time algorithm [11] for extended GCD. Calling batchInv removes this side effect and requires a preliminary check for invertibil-

ity of each g. In Section 3.1.1 we optimize an isInvertible subroutine for this test.

```
Algorithm 1 BatchKeyGen
      Input: an integer n
      Output: n key pairs of sntrup
  1: G \leftarrow [\cdot]

    an empty list

  2: F \leftarrow [\cdot]
  3: while len(G) < n do
           g \stackrel{\$}{\leftarrow} \mathcal{R}/3
                                                          ▷ $: uniform random
           if not isInvertible( g ): continue
  5:
            f \stackrel{\$}{\leftarrow} Short
           G.append(g)
  7:
           F.append(f)
  9: end while
 10: \bar{G} \leftarrow \text{batchInv}(G)
 11: \bar{F} \leftarrow \text{batchInv}([3 \cdot f \text{ for } f \in F])
12: H \leftarrow [g \cdot \bar{f} \in \mathcal{R}/q \text{ for } g \in G, \bar{f} \in \bar{F}]
13: return [(h,(f,\bar{g})) for h \in H, f \in F, \bar{g} \in \bar{G}]
```

3.1.1 Invertibility check for elements in $\mathcal{R}/3$

At a high level, we check the invertibility of an element $g \in \mathcal{R}/3$ by computing its remainder of division by the irreducible factors of $x^p - x - 1$ modulo 3, as suggested in [12, p. 8]. This section optimizes this computation.

For convenience, we always lift the ring element g to its polynomial form $g \in (\mathbb{Z}/3)[x]$ in this section. In a nutshell, if $g \mod f_i = 0$ for any factor f_i of $x^p - x - 1$, then g is not invertible in $\mathcal{R}/3$.

We calculate the remainder of $g \mod f_i$ with Barrett reduction [23]. Suppose the polynomial $x^p - x - 1 \in (\mathbb{Z}/3)[x]$ has m irreducible factors (f_1, \ldots, f_m) , i.e., $x^p - x - 1 = \prod_{i=1}^m f_i$. Given a polynomial $g \in (\mathbb{Z}/3)[x]$ and $p > \deg(g) > \deg(f_i)$, we calculate the reminder $r = g \mod f_i$ as follows. In the pre-computation step, choose $D_g > \deg(g)$ and $D_{f_i} > \deg(f_i)$, and calculate q_x as the quotient of the division x^{D_g}/f_i , i.e., $q_x = \lfloor x^{D_g}/f_i \rfloor$, where the floor function $\lfloor \cdot \rfloor$ removes the negative-degree terms from a series. In the *online* step, compute $h = \lfloor g \cdot q_x/x^{D_g} \rfloor = \lfloor g/f_i \rfloor$, i.e., the quotient of the division $g \cdot q_x/x^{D_g}$. Finally, return the remainder $r = g - h \cdot f_i$. We show this gives the correct r in Appendix \mathbb{C} .

Some observations about the degree of polynomials help to accelerate the computation. While computing $h = \lfloor g \cdot q_x/x^{D_g} \rfloor$, we compute only terms with degree in the interval $[0,D_f)$, since $r = g - h \cdot f_i$ uses terms exclusively from this interval for $\deg(r) < \deg(f_i)$.

In the case of sntrup761, the polynomial $f = x^{761} - x - 1 \in (\mathbb{Z}/3)[x]$ has three factors, with degrees $\deg(f_1) = 19$, $\deg(f_2) = 60$, and $\deg(f_3) = 682$, respectively. We choose $D_{f_1} = 32$, $D_{f_2} = 64$, and $D_g = 768$ for computing $g \mod f_0$ and $g \mod f_1$. For computing $g \mod f_3$, we note

the pre-computed quotient $q_x = \lfloor x^{768}/(x^{682}+\cdots) \rfloor$ satisfies $\deg(q_x) = 88$. Hence, the multiplication $h = \lfloor g \cdot q_x/x^{768} \rfloor$ involves $\deg(g) = 768$ and $\deg(q_x) = 88$ polynomials. By partitioning the longer polynomial into several shorter segments, we perform the multiplication by several polynomial multiplications of length equal to the shorter polynomial (less than 128). Therefore, to check invertibility, we use polynomial multiplications in $(\mathbb{Z}/3)[x]$ with lengths in $\{32,64,128\}$.

3.2 Polynomial multiplication in $(\mathbb{Z}/3)[x]$

In this section, we describe our multiplication in $(\mathbb{Z}/3)[x]$ for sntrup, and its optimization in the AVX2 instruction set.

Based on the polynomial lengths, we implement polynomial multiplication with different algorithms. We build a 16×16 polynomial multiplier as a building block for schoolbook multiplication. We then use Karatsuba to build longer multipliers, such as 32×32 , 64×64 , and further $2^i \times 2^i$. For $3 \cdot 256 \times 3 \cdot 256$ multiplications, we start from Bernstein's 5-way recursive algorithm [8] for $(\mathbb{Z}/2)[x]$ and optimize the same idea for $(\mathbb{Z}/3)[x]$.

3.2.1 Base polynomial multiplier

For representing $(\mathbb{Z}/3)[x]$ polynomials, we adjust the values of coefficients to unsigned form and store polynomials as byte arrays, with one coefficient per byte. For example, we store the polynomial $a_0 + \cdots + a_{15}x^{15} \in (\mathbb{Z}/3)[x]$ as a byte array $(a_0, a_1, \ldots, a_{15})$ in a 16-byte xmm register.

Besides a byte array, we can view a polynomial as an integer by translating the monomial x = 256. For example, a degree-3 polynomial $a_0 + a_1x + a_2x^2 + a_3x^3$ maps to the 32-bit integer $a_0 + a_1 \cdot 2^8 + a_2 \cdot 2^{16} + a_3 \cdot 2^{24}$.

In this 32-bit format, we can perform a $4 \times 4 \rightarrow 8$ polynomial multiplication using a $32 \times 32 \rightarrow 64$ *integer* multiplication, taking care to control the coefficient values. While calculating the polynomial product $(a_0 + a_1x + a_2x^2 + a_3x^3) \cdot (b_0 + b_1x + b_2x^2 + b_3x^3)$ with a $32 \times 32 \rightarrow 64$ integer multiplication, if all coefficients $a_i, b_i \in \{0, 1, 2\}$, a term's maximum possible value is $\sum_{i+j=3} a_i b_j x^3 \leq 16$, fitting in a byte. Hence, we use 4×4 polynomial multiplication (i.e., $32 \times 32 \rightarrow 64$ integer multiplication), as our building block to implement 16×16 polynomial multiplication with the schoolbook algorithm.

3.2.2 Multiplying polynomials of length 3n

This section reduces a multiplication of 3n-coefficient polynomials in $(\mathbb{Z}/3)[x]$ to 5 multiplications of $\approx n$ -coefficient polynomials, while optimizing the number of additions using techniques analogous to Bernstein's optimizations [8] for $(\mathbb{Z}/2)[x]$. This section also streamlines the computation for $\leq (3n-1)$ -coefficient polynomials, as in sntrup.

Take two polynomials $F_0 + F_1t + F_2t^2$ and $G_0 + G_1t + G_2t^2$ in $(\mathbb{Z}/3)[x]$, where $\deg(F_i) < n$, $\deg(G_i) < n$, and $t = x^n$. Their product $H = H_0 + H_1t + H_2t^2 + H_3t^3 + H_4t^4$ can be reconstructed by the projective Lagrange interpolation formula

$$\begin{split} H = & H(0) \frac{(t-1)(t+1)(t-x)}{x} + H(1) \frac{t(t+1)(t-x)}{x-1} \\ & + H(-1) \frac{t(t-1)(t-x)}{x+1} + H(x) \frac{t(t-1)(t+1)}{x(x-1)(x+1)} \\ & + H(\infty)t(t-1)(t+1)(t-x) \enspace . \end{split}$$

Here

$$H(0) = F_0 \cdot G_0,$$

$$H(1) = (F_0 + F_1 + F_2) \cdot (G_0 + G_1 + G_2),$$

$$H(-1) = (F_0 - F_1 + F_2) \cdot (G_0 - G_1 + G_2),$$

$$H(x) = (F_0 + F_1 x + F_2 x^2) \cdot (G_0 + G_1 x + G_2 x^2), \text{ and }$$

$$H(\infty) = F_2 \cdot G_2$$

are the only five polynomial multiplications in the algorithm. These polynomials expand from n to 2n terms, except H(x). H simplifies to

$$H = H(0) - [U + (H(1) - H(-1))] \cdot t$$
$$- [H(0) + (H(1) + H(-1)) + H(\infty)] \cdot t^{2}$$
$$+ U \cdot t^{3} + H(\infty) \cdot t^{4} ,$$
(1)

where $U = V + H(0)/x - H(\infty) \cdot x$ and

$$V = \frac{(H(1) + H(-1)) \cdot x + (H(1) - H(-1)) + H(x)/x}{x^2 - 1}$$

There are two tricky issues while computing V. First, $\deg(H(x)) \leq 2n+2$, introducing extra complexity since all other polynomials have degree less than 2n. By requiring $\deg(F_2) \leq n-2$ and $\deg(G_2) \leq n-2$, we force $\deg(H(x)) \leq 2n$. Since H(x) is only used as H(x)/x in V, we can always process polynomials with degree less than 2n.

The other issue concerns computing divisions by $x^2 - 1$ in $(\mathbb{Z}/3)[x]$. Since long division is a sequential process and not efficient in SIMD settings, we now present a divide-and-conquer method for it.

3.2.3 Division by $x^2 - 1$ **on** $(\mathbb{Z}/3)[x]$

Dividing a polynomial f by x^2-1 means producing a representation of $f=q\cdot(x^2-1)+r$, where q and $r=r_1x+r_0$ are the quotient and remainder, respectively. Assume that we have recursively divided two 2m-coefficient polynomials f and g by x^2-1 , obtaining $f=q\cdot(x^2-1)+r$ and $g=s\cdot(x^2-1)+t$. Then

$$r \cdot x^{2m} = (rx^{2m-2} + rx^{2m-4} + rx^{2m-6} + \dots + r)(x^2 - 1) + r$$
,

so the result of dividing $f \cdot x^{2m} + g$ by $(x^2 - 1)$ is

$$f \cdot x^{2m} + g = \left[q \cdot x^{2m} + r \cdot x^{2m-2} \right] (x^2 - 1) + (s + rx^{2m-4} + \dots + r)(x^2 - 1) + (t + r)$$
 (2)

We carry out these divisions in place as follows: recursively overwrite the array of f coefficients with q and r, recursively overwrite the array of g coefficients with s and t, and then simply add the lowest two coefficients from the f array into every coefficient pair in the g array.

Because the recursive computations for f and g are independent, this computation parallelizes. The overall parallel computation for dividing a length-n polynomial by x^2-1 , assuming $n=2^l$, proceeds as follows. The computation comprises l-1 steps. The first step splits the polynomial into n/4 separate sub-polynomials; each sub-polynomial has degree less than four. We divide a length-four sub-polynomial by x^2-1 by adding two coefficients of higher degrees to the lower two coefficients. We perform these divisions in parallel. In each subsequent step, we double the sub-polynomial sizes, and divide sub-polynomials by x^2-1 by adding two coefficients of lower degree from the higher degree parts to the lower parts of the polynomials as in Equation 2. Since each step performs n/2 additions, the whole computation costs $n(\log_2(n)-1)/2$ additions.

3.2.4 AVX2 optimization for the $\Re/3$ multiplier

Since we use integer arithmetic for $\mathbb{Z}/3$ and integers grow, we must control the values to prevent overflow. From the AVX2 instruction set, we use the vpshufb instruction to reduce the values. The instruction reads the lower nibbles as indexes from single-byte lanes of a register, then replaces the lane values with those from a 16-entry table, using the four-bit indexes. Thus, we use vpshufb to reduce integers in [0,16) to integers in [0,3). We also reduce adjacent nibbles by moving them to lower positions using bit-shift instructions.

Our software for 16×16 polynomial multiplication actually performs two independent 16×16 multiplications in the two xmm lanes of ymm registers, respectively. The approach avoids the high latency for moving data between different xmm lanes in Haswell CPUs (see [21, p. 237] for the vperm2i128, vextracti128, and vinserti128 instructions). Specifically, our AVX2 multiplier takes two ymm registers as input and outputs products in two ymm registers. A ymm register comprises two polynomials (a,c) where $a,c \in (\mathbb{Z}/3)[x]$ are stored in different xmm lanes. Given two ymm inputs (a,c) and (b,d), the multiplier outputs (ab_l,cd_l) and (ab_h,cd_h) in two ymm registers, where $a \cdot b = ab_l + ab_h \cdot x^{16}$ and $c \cdot d = cd_l + cd_h \cdot x^{16}$. Thus, we avoid the data exchange between xmm lanes.

3.3 Polynomial multiplication in $(\mathbb{Z}/q)[x]$

Problem description and related multiplication. While applying NTT-based multiplication, NTRU Prime faces two issues. First, recalling Section 2.1, NTRU Prime works on the polynomial ring $\mathcal{R}/q = (\mathbb{Z}/q)[x]/(x^p - x - 1)$ where $x^p - x - 1$ is irreducible in $(\mathbb{Z}/q)[x]$; hence, there is no way to apply FFT tricks on the ring. The standard workaround is to lift ring elements in \mathcal{R}/q to $(\mathbb{Z}/q)[x]$, and multiply the lifted polynomials with an NTT-based multiplication in $(\mathbb{Z}/q)[x]/(x^N - 1)$ where $N \ge 2p$. Since two input polynomials have degree less than p, their product will not overflow the degree N. After the polynomial multiplication, the product is reduced with a division by $x^p - x - 1$ for the result in \mathcal{R}/q .

Secondly, q from the NTRU Prime parameter set is not a radix-2 NTT friendly prime. For example, q=4591 in sntrup761, and since $4591-1=2\cdot 3^3\cdot 5\cdot 17$, no simple root of unity is available for recursive radix-2 FFT tricks. Alkim, Cheng, Chung, Evkan, Huang, Hwang, Li, Niederhagen, Shih, Wälde, and Yang [3] presented a non-radix-2 NTT implementation on $(\mathbb{Z}/4591)[x]/(x^{1530}-1)$ for embedded systems. They performed radix-3, radix-5, and radix-17 NTT stages in their NTT. We instead use a radix-2 algorithm that efficiently utilizes the full ymm registers in the Haswell architecture.

The fastest Haswell sntrup software before our work dealt with the radix-2-NTT-unfriendly q by lifting the coefficients to $\mathbb Z$ and then multiplying in $(\mathbb Z/7681)[x]$ and $(\mathbb Z/10753)[x]$. Both 7681 and 10753 are NTT-friendly. This suffices for "big×small" multiplications for all specified NTRU Prime parameters: one input is a small element of $\mathcal R/q$, coefficients in $\{-1,0,1\}$; the maximum coefficient of a "big×small" product is below 7681 · 10753/2 in absolute value.

However, Montgomery's trick involves general "big×big" multiplications in \mathcal{R}/q . Even if each coefficient for, e.g., q=4591 is fully reduced to the range [-2295,2295], the product here can have coefficients as large as $2295 \cdot 2295 \cdot 761 > 7681 \cdot 10753$. One way to handle these multiplications would be to use more NTT-based multiplications over small moduli, for example multiplying in $(\mathbb{Z}/7681)[x]$ and $(\mathbb{Z}/10753)[x]$ and $(\mathbb{Z}/12289)[x]$, but this means 50% more NTTs, plus extra reductions since 12289 is larger than 10753. We take a different approach described below.

Our polynomial multiplication. In this section, we present a multiplication for polynomials in $(\mathbb{Z}/q)[x]$ with degree less than 1024. We first map polynomials to $(\mathbb{Z}/q)[x]/(x^{2048}-1)$. Rather than switching from q to an NTT-friendly prime, we use Schönhage's trick (Section 2.3) to manufacture roots of unity for radix-2 NTTs.

Specifically, define K as the ring $(\mathbb{Z}/q)[x]/(x^{64}+1)$. We map $(\mathbb{Z}/q)[x]/(x^{2048}-1)$ to $((\mathbb{Z}/q)[y]/(y^{64}-1))[x]/(x^{32}-y)$, lift to $(\mathbb{Z}/q)[x][y]/(y^{64}-1)$, and then map to $K[y]/(y^{64}-1)$. Each 32 consecutive terms of a polynomial in $(\mathbb{Z}/q)[x]$ are thus viewed as an element of K. We segment the original polynomial of 1024 terms in x into 32 elements in K, associating each element in K to a new indeterminate y with different degrees. The remaining problem is to multiply elements of

the ring $K[y]/(y^{64}-1)$.

We use NTTs to multiply in $K[y]/(y^{64}-1)$, using x as a primitive 128-th root of unity in K. NTT-based multiplication applies two NTTs for the input polynomials, performs component-wise multiplication for the transformed values, and applies one inverse NTT for the final product. Each NTT converts one input element in $K[y]/(y^{64}-1)$ into 64 elements in K, using additions, subtractions, and multiplications by powers of x. Multiplication by a power of x simply raises the degree of the polynomial in $(\mathbb{Z}/q)[x]$, and then replaces x^{64+i} by $-x^i$, using negations without any multiplications in \mathbb{Z}/q .

After transforming the input polynomials into a list of elements in K, we perform the component-wise multiplication for the transformed vectors. The problem now is to multiply two elements of $K = (\mathbb{Z}/q)[x]/(x^{64}+1)$.

We use Nussbaumer's trick (Section 2.3) to manufacture further roots of unity: map K to $((\mathbb{Z}/q)[y]/(y^8+1))[x]/(x^8-y)$, lift to $((\mathbb{Z}/q)[y]/(y^8+1))[x]$, and map to $((\mathbb{Z}/q)[y]/(y^8+1))[x]/(x^{16}-1)$. The polynomial ring $(\mathbb{Z}/q)[y]/(y^8+1)$ supports a radix-2 NTT of size 16 with a primitive root of unity y. Since the polynomials are short, we choose Karatsuba's algorithm for component-wise multiplication in $(\mathbb{Z}/q)[y]/(y^8+1)$. We use Montgomery multiplication [25] to calculate modular products in \mathbb{Z}/q .

For sntrup761 and sntrup653, the input polynomials have degree less than 768, so we truncate some computations in the NTT algorithm: we apply NTT on the ring $K[y]/((y^{32}+1)(y^{16}-1))$ instead of the original $K[y]/(y^{64}-1)$. We map the input polynomials to degree-24 polynomials in K[y], and calculate the product with a truncated inverse NTT of 48 values. Our NTT sizes are within 18%, 1%, and 20% of optimal for 653, 761, and 857 respectively; further truncation is possible at the expense of some complication in the calculations.

AVX2 optimization for the \mathcal{R}/q **multiplier.** Since the component-wise multiplication step comprises 48 or 64 multiplications on K, we perform the multiplications simultaneously in different 16-bit lanes of ymm registers. Our software stores the first \mathbb{Z}/q coefficient of 16 elements in K in a ymm register, stores their second coefficients in a second register, and so on. In this way, we avoid data movement between the 16-bit lanes inside a ymm register.

To apply this optimization, we first rearrange the coefficients of a polynomial to different registers with a 16×16 matrix transposition. Given sixteen degree-15 polynomials $(a_0^{(0)} + a_1^{(0)}x + \cdots + a_{15}^{(0)}x^{15}), \cdots, (a_0^{(15)} + \cdots + a_{15}^{(15)}x^{15}),$ data in (\ldots) represents one ymm register, and we treat a polynomial in one ymm register as a row of a 16×16 matrix. Transposing this matrix rearranges the data to $(a_0^{(0)}, \cdots, a_0^{(15)}), \cdots, (a_{15}^{(15)}, \cdots, a_{15}^{(15)})$. Thus, we can fetch a specific coefficient by accessing its corresponding ymm register, while parallelizing 16 polynomial multiplications for the transposed data.

We use the method in [37] for matrix transposition. The

technique transposes a 2×2 matrix by swapping its two off-diagonal components. For transposing matrices with larger dimensions, e.g. 4×4 , it first swaps data between two 2×2 off-diagonal sub-matrices, and then performs matrix transpose for all its four sub-matrices.

3.4 Microbenchmarks: arithmetic

We benchmark our implementation on an Intel Xeon E3-1275 v3 (Haswell), running at 3.5 GHz, with Turbo Boost disabled. The numbers reported in this section are medians of 3 to 63 measurements, depending on the latency of the operation under measurement. We omit benchmarks here for sntrup653 because it actually uses the same multiplier as sntrup761.

Benchmarks for $\mathcal{R}/3$ **.** We compare cycle counts for $\mathcal{R}/3$ multiplication between our implementation and the best previous sntrup implementation, round2 in [10], in the following table.

Parameter	Implementation	Cycles
	this work (Section 3.2)	8183
sntrup761	this work (NTT, Appendix A)	8827
	NTRUP round2 (NTT, [10])	9290
sntrup857	this work (Section 3.2)	12840
	this work (NTT, Appendix A)	12533
	NTRUP round2 (NTT, [10])	12887

The best results are from our our Karatsuba-based polynomial multiplication for smaller parameters, and from our NTT improvements for larger parameters.

Another question is the efficiency of Montgomery's trick for inversion in $\mathcal{R}/3$. Recall that, roughly, the trick replaces one multiplicative inversion by three ring multiplications, one amortized ring inversion, and one check for zero divisors. We show benchmarks of these operations in the following table.

Parameter	Operation	Cycles
	Ring inversion	95025
sntrup653	Invertibility check	22553
	Ring multiplication	8063
sntrup761	Ring inversion	114011
	Invertibility check	9668
	Ring multiplication	8183
	Ring inversion	160071
sntrup857	Invertibility check	12496
	Ring multiplication	12533

We can see the cost of three multiplications and one invertibility check is less than half of a single inversion in $\mathcal{R}/3$. It is clear that batch inversion costs less than pure ring inversion, even for the smallest possible batch size of two.

Benchmarks for \mathcal{R}/q . The following table shows the cycle counts of big×big multiplication and big×small multiplication in \mathcal{R}/q , comparing with the previous best software [10].

Parameter	Implementation	Cycles
sntrup761	this work (Section 3.3), big×big	25113
	this work (Appendix A), big×small	16992
	NTRUP round2 [10], big×small	18080
sntrup857	this work (Section 3.3), big×big	32265
	this work (Appendix A), big×small	24667
	NTRUP round2 [10], big×small	25846

The results show the absolute cycle count of big×big is larger than big×small multiplication. To evaluate the efficiency of big×big multiplication, consider if we extend the big×small multiplication to big×big multiplication, by applying more internal NTT multiplications. It will result in multiplications of roughly 3/2 times the current cycle counts, i.e., slower than big×big multiplication presented in this work.

Since big×small multiplication is faster than big×big, we use the former as much as possible in batchInv for \mathcal{R}/q . Recall that Montgomery's trick for batch inversion replaces one inversion in \mathcal{R}/q by roughly three ring multiplications and one amortized ring inversion. From the batchInv algorithm in Section 2.2, we can see the three ring multiplications are $a_i \cdot b_{i-1}$, $a_i \cdot t_i$, and $t_i \cdot b_{i-1}$. Since the input a_i is a small element, it turns out that only the last is big×big multiplication. Since the costs for inverting one element in \mathcal{R}/q are 576989, 785909, and 973318 cycles for sntrup653, sntrup761, and sntrup857, respectively, the cost of two big×small and one big×big multiplication is clearly much less than one inversion operation.

Benchmarks for batch key generation. We show the benchmark results for batch key generation (BatchKeyGen) in Figure 2. See also Table 3.

The figure shows how increasing n, the key generation batch size, amortizes the ring inversion cost. Generating a few dozen keys at once already produces most of the throughput benefit: for example, generating n=32 keys takes a total of 1.4 milliseconds for sntrup761 at 3.5GHz. Generating n=128 keys takes a total of 5.2 milliseconds for sntrup761 at 3.5GHz, about 10% better throughput than n=32.

We adopt BatchKeyGen with batch size n = 32 in our library, resulting in **156317 Haswell cycles per key**.

4 New TLS software layering

At the application level, the goals of our end-to-end experiment are to demonstrate how the new results can be deployed in real-world conditions, transparently for the end users, and meet the performance constraints of ubiquitous systems. For this reason, we developed patches for OpenSSL 1.1.1 to support post-quantum key exchange for TLS 1.3 connections. We designed our patches so that any existing application built on top of OpenSSL 1.1.1 can transparently benefit from the PQC enhancements with no changes, as the patched version of OpenSSL retains API/ABI compatibility with the original version and acts as a drop-in replacement. This works

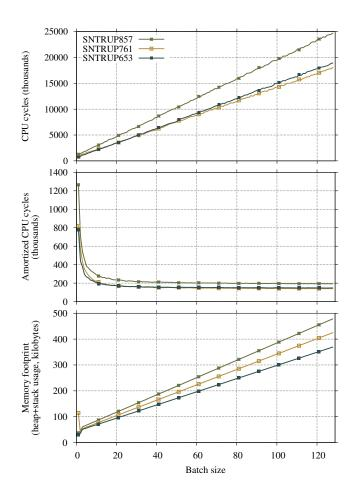


Figure 2: BatchKeyGen metrics regarding various batch sizes (*n*). Top: full batch cost in CPU cycles. Middle: amortized cost in CPU cycles, dividing by *n*. Bottom: memory footprint, i.e., heap+stack usage, in kilobytes.

for any application dynamically linking against libssl as the backend to establish TLS 1.3 connections. Among them, for our demonstration, we picked a web browser¹, a custom application (tls_timer, described later), and a TLS proxy.² After installing our patched version of OpenSSL, users can establish secure and fast post-quantum TLS connections.

Appendix E provides relevant technical background regarding the OpenSSL software architecture. The rest of this section describes, with more detail, our work to achieve the goals of our experiment, and provides rationale for the most relevant design decisions.

Figure 3 depicts a high-level overview of our end-to-end experiment, highlighting the boundary between the unmodified software ecosystem and our novel contributions. This section details, in particular, our OpenSSL patches and our new ENGINE component. libsntrup761 and libsntrup857

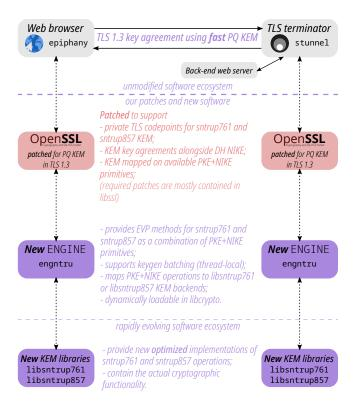


Figure 3: Overview of our end-to-end experiment.

provide the new optimized implementations of sntrup761 and sntrup857 operations (Section 3), through a simple standardized API that is independent from OpenSSL, and reusable by other cryptographic software components.

4.1 OpenSSL patches

Figure 4 depicts an architecture diagram of our end-to-end experiment, highlighting with red boxes inside the liberypto and libssl modules, the patched OpenSSL components.

libssl changes. Within libssl, conceptually three elements need to be changed:

- Modify the server-side handling of the key_share extension in an outgoing ServerHello to conditionally use a KEM *Encapsulate()* operation for KEM groups;
- Modify the client-side handling of the key_share extension in an incoming ServerHello to conditionally use a KEM Decapsulate() operation for KEM groups;
- Hardcode private NamedGroup TLS 1.3 codepoints to negotiate sntrup761 or sntrup857 groups for key exchange.

As OpenSSL 1.1.1 does not provide an abstraction for KEM primitives, we implemented the first two changes as a workaround, to which we refer as PKE+NIKE. It maps the KEM operations as a

 $^{^{1}}GNOME\ Web\ (a.k.a.\ \texttt{epiphany}) -- \ \texttt{https://wiki.gnome.org/Apps/Web}$ Web

 $^{^2 \}verb|stunnel---| https://www.stunnel.org/$

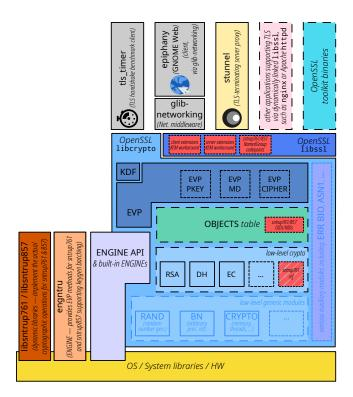


Figure 4: Architecture diagram of the end-to-end experiment, derived from [36, Figure 2]. The red boxes within libssl and liberypto represent patches applied to OpenSSL 1.1.1 to enable our post-quantum KEM experiment over TLS 1.3. The striped sntrup761 ref box represents the optional patch to also include a reference implementation for sntrup761 inside liberypto. When loaded, engNTRU overrides it with the optimized implementation from libsntrup761.

combination of *public-key encryption* (PKE) and *non-interactive key exchange* (NIKE).³ We combine the use of EVP_PKEY_encrypt() with NULL input, followed by EVP_PKEY_derive() to mimic *Encapsulate()*, and EVP_PKEY_decrypt() with NULL output, followed by EVP_PKEY_derive() for *Decapsulate()*. Due to the structure of the PKE+NIKE workaround, on both sides of the handshake, handling the key_share extension for KEM groups finishes with the call for EVP_PKEY_derive(), before updating the protocol key schedule. This is also the case in the original code that supports traditional NIKE. Therefore, the new code only affects the handling of the opaque key_share content transmitted over the wire.

As depicted in Figure 1, on the server side, traditional NIKE groups generate an ephemeral key pair, sending the encoded public key as the payload of the extension. With our patch,

if the group is flagged as a KEM group, instead of key generation we execute EVP_PKEY_encrypt() under the client's public key with NULL input. We then send the resulting ciphertext as the payload of the key_share extension. As a side effect, per our PKE+NIKE workaround, EVP_PKEY_encrypt() also stores the shared secret plaintext within the internal state of the server-side object representing the client's public key. This plaintext is what is ultimately retrieved upon calling EVP PKEY_derive().

On the client side, for traditional NIKE groups, the payload of the key_share extensions is parsed as the encoding of the peer's public key, to be used in the subsequent EVP_PKEY_derive(). With our patch, if the group is flagged as a KEM group, instead we treat the key_share payload as the ciphertext to be used in EVP_PKEY_decrypt() under the client's secret key, and with NULL output. The resulting plaintext is stored in the internal state of the client-side object representing the client's key pair. The plaintext shared secret is ultimately retrieved via EVP_PKEY_derive().

The last patch alters the <code>libssl</code> static table of supported TLS 1.3 groups. It assigns private <code>NamedGroup</code> codepoints to negotiate <code>sntrup761</code> or <code>sntrup857</code> key exchanges, flagged as KEM groups, and links it to static numeric identifiers (<code>NIDs</code>) defined within <code>libcrypto</code> headers. These identify implementations of <code>sntrup761</code> and <code>sntrup857</code>, as described in the next paragraph.

libcrypto changes. libcrypto 1.1.1 has the ability to generate NIDs dynamically for custom algorithms unknown at OpenSSL build time. In contrast, libssl 1.1.1 defines supported groups in a static table generated during compilation. It is technically possible to inject KEM functionality (using the PKE+NIKE workaround described above) via a custom ENGINE without any change to liberypto. Yet, the limited support for dynamic customization in libssl adds the requirement for a liberypto patch to issue static NIDs for sntrup761 and sntrup857. This is so they can be included in the libssl static table at compile time. For each parameter set, this patch uses the internal OpenSSL tooling to issue a novel static NID and associate it with the corresponding sntrup* algorithm and a custom object identifier (OID),⁴ required for serializing and deserializing key objects. With this data, the tooling updates the public liberypto headers, adding the relevant sntrup* definitions.

Additionally, we include an optional patch for liberypto that adds a reference implementation of sntrup761 as a new liberypto submodule. Including this patch allows us to test the implementation provided by engNTRU against the reference implementation, and also to test the software stack on the server and the client in absence of the ENGINE. This eases the debug process during the development of engNTRU. For the final users of our end-to-end scenario, this patch is entirely optional, as the dynamic ENGINE injects the optimized

³Generally speaking, the EVP API supports any NIKE algorithm. But historically, DH and ECDH have been the only implementations included in OpenSSL for this API. Hence, code and documentation tend to refer to such primitives as *DH key exchange* or just *key exchange* rather than NIKE.

⁴https://www.itu.int/en/ITU-T/asn1/Pages/OID-project.aspx

implementation for the cryptographic primitive if it is absent. Otherwise, it overrides the default reference implementation if it is already included in libcrypto.

4.2 The engNTRU ENGINE

As mentioned in Section 2.5.2 and depicted in Figure 3 and Figure 4, as part of our end-to-end experiment, we introduce a new ENGINE, dubbed engNTRU.

We followed the methodology suggested in [36], and we defer to it for a detailed description of the ENGINE framework, how it integrates with the OpenSSL architecture (partially illustrated in Figure 4), security considerations, and general motivations to use the ENGINE framework for applied research. In this section, we highlight how this choice has two main benefits: it decouples OpenSSL from fast-paced development in the ecosystem of optimized implementations for post-quantum primitives, and at the same time it decouples external libraries implementing novel primitives from the data types and patterns required for OpenSSL compatibility.

engNTRU builds upon libbecc [15], which is itself derived from libsuola [36]. Similar to both previous works, engNTRU is also a *shallow* ENGINE, i.e., it does not contain actual cryptographic implementations for the supported primitives. Instead, it delegates actual computations to libsntrup761 and libsntrup857. The functionality provided by engNTRU includes:

- building as a dynamically loadable module, injecting support for novel cryptographic primitives transparently for existing applications;
- supporting generic KEM primitives under the PKE+NIKE workaround;
- dynamically injecting/replacing support for sntrup761 at run-time, delegating to libsntrup761 for optimized computation;
- dynamically injecting support for sntrup857 at runtime, delegating to libsntrup857 for optimized computation;
- mapping the PKE+NIKE workaround back to the standard KEM API adopted by the implementations of NIST PQC KEM candidates, including libsntrup*.

Furthermore, similar to libbecc and libsuola, and using the same terminology, engNTRU supports the notion of multiple providers to interface with the OpenSSL API. Under the serial_lib provider, each <code>Keygen()</code> operation is mapped to <code>crypto_kem_keypair()</code>, generating a new key pair on demand as defined by the NIST PQC KEM API. Alternatively, under the <code>batch_lib</code> provider (which is the default in our experiment), <code>engNTRU</code> supports batch key generation, similar to <code>libbecc</code>. In the case of <code>libsntrup761</code> and <code>libsntrup857</code>, this allows <code>OpenSSL</code> and applications to transparently take advantage of the performance gains described in Section 3.

Under the batch lib model, while a process is running, each sntrup* parameter set is associated with a thread-safe heap-allocated pool of key pairs. Every time an application thread requests a new sntrup* key pair, engNTRU attempts to retrieve a fresh one from the corresponding pool. For each supported parameter set, it dynamically allocates a pool, initialized the first time a key pair is requested. This includes filling the pool, by calling crypto kem sntrup761 keypair batch() or crypto_kem_sntrup857_keypair_batch(). Otherwise, after the first request, engNTRU serves each request by copying (and then securely erasing from the pool buffer) the next fresh entry in the pool. After this, if consuming the key pair emptied the pool, engNTRU fills it again, by calling the corresponding libsntrup* batch generation function. This happens synchronously, before returning control to the application. Storing keys for deferred use adds security concerns: engNTRU addresses them relying on standard OS guarantees for the protection of memory contents across processes and users. On the other hand, the batch strategy decouples the generation of a key pair from its use in the application (e.g., an attacker's connection request), which complicates many implementation attacks, and results in an overall positive security impact.

In terms of performance, it is easy to see the advantage of batch_lib over serial_lib from our microbenchmarks in Section 3. With serial_lib, each sntrup761 key costs 0.4ms on a 2GHz Haswell core. With batch_lib, within each batch of 32 sntrup761 keys, the first key costs 2.5ms, and the remaining 31 keys each cost 0ms. Note that, according to video-game designers [16], latencies below 20ms are imperceptible. A series of K sntrup761 keys costs 0.4Kms from serial_lib and just (0.08K+2.5)ms from batch_lib. Similar comments apply to the separate sntrup857 pool.

As long as API/ABI compatibility is maintained in the engNTRU/libsntrup* interfaces, further refinements in the libsntrup* implementations do not require recompiling and reinstalling engNTRU, nor OpenSSL, nor other components of the software ecosystem above. At the same time, libsntrup761 and libsntrup857 are isolated from OpenSSL-specific APIs, so they can easily be reused by alternative stacks supporting the NIST PQC KEM API. Moreover, they can retain a lean and portable API, while details like the handling of pools of batch results, or the sharing model to adopt, are delegated to the middleware layer.

4.3 Reaching applications transparently

Consulting Figure 4, the purpose of this section is to describe the extent of the application layer we explored in our study. In these experiments, we investigated two paths to reach libssl and libcrypto (and subsequently engNTRU then libsntrup*). Namely, a networking application dynamically

linking directly, and a separate shared library against which even higher level applications dynamically link against. More generally, this approach works for any application which supports TLS 1.3 by dynamically linking against libssl 1.1.1, but not for statically linked applications.⁵

stunnel. For networking applications that do not natively support TLS, stunnel is an application that provides TLS tunneling. The two most common deployment scenarios for stunnel are client mode and server mode.

In client mode, stunnel listens for cleartext TCP connections, then initiates a TLS session to a fixed server address. A common use case for client mode would be connecting to a fixed TLS service from a client application that does not support TLS. For example, a user could execute the telnet application (with no TLS support) to connect to a client mode instance of stunnel, which would then TLS-wrap the connection to a static SMTPS server to securely transfer email.

In server mode, stunnel listens for TLS connections, then initiates cleartext TCP connections to a fixed server address. A common use case for server mode would be providing a TLS service from a server application that does not support TLS. For example, a user could serve a single static web page over HTTP with the netcat utility, which stunnel would then TLS-wrap to serve the content via HTTPS to incoming connections from e.g. browsers. In this light, stunnel server mode is one form of TLS termination.

stunnel links directly to OpenSSL for TLS functionality, hence the intersection with engNTRU and underlying libsntrup* is immediate. For example, in stunnel server mode, this requires no changes to the server application, which in fact is oblivious to the TLS tunneling altogether.

glib-networking. Similar to how the Standard Template Library (STL) and Boost provide expanded functionality for C++ (e.g. data structures, multithreading), Glib is a core C library for GNOME and GTK applications. Bundled as part of Glib, one feature of the Gnome Input/Output (GIO) C library provides an API for networking functionality, including low-level BSD-style sockets. For TLS connections, GIO loads the glib-networking C library, which abstracts away the backend TLS provider, and presents a unified interface to callers. Currently, glib-networking supports two such backends: GnuTLS and OpenSSL. The latter is newer, mainlined in v2.59.90 (Feb 2019) while the current version as of this writing is v2.68.1. This is precisely the place where glib-networking intersects OpenSSL. To summarize, the modularity of glib-networking regarding TLS backends, coupled with the layered approach of GIO, allows any application utilizing glib-networking for TLS functionality to transparently benefit from ENGINE features, including engNTRU.

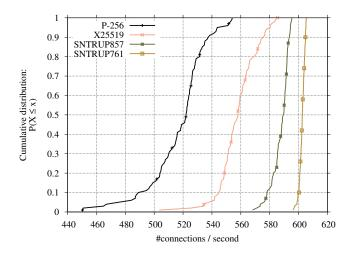


Figure 5: Cumulative distributions of handshake performance under different cryptosystems in a local network. Each curve represents a key-exchange group, for which we collected 100 samples, in terms of average number of connections per second. This metric is extrapolated from measuring the elapsed wall-clock time over 8192 sequentially established connections per sample.

One such application, and one highlight of our experiment, is GNOME Web. Neither Google Chrome nor Mozilla Firefox are capable of this level of modularity. Both browsers link directly to TLS backends at build time (BoringSSL, NSS). These do not support dynamically injecting this level of cryptosystem functionality, necessarily extending to the TLS layer as well. In general, all other popular browser implementations (we are aware of) require source-code changes to add any new TLS cipher suite. In our experiments, we are able to make GNOME Web sntrup761- and sntrup857-aware with absolutely no changes to its source code, nor that of glib-networking. Performance-wise, GNOME Web then transparently benefits from the batch key generation in libsntrup* through engNTRU, loaded dynamically by the OpenSSL TLS backend of glib-networking.

4.4 Macrobenchmarks: TLS handshakes

To conclude our end-to-end experiment, we investigated the impact of enabling post-quantum key exchanges for TLS 1.3 handshakes, as perceived by end users. We considered an experiment on large-scale deployments like CECPQ1 or CECPQ2 out of scope for this work, as it would be better served by a dedicated study. As an alternative, we decided to evaluate the performance on a smaller and more controlled environment: namely, a client and a server connected over a low-traffic Gigabit Ethernet network. We chose to focus on number of connections per second as the more relevant metric from the point of view of end users, and used easily accessible

⁵Although not part of our end-to-end demo described here, we further validated this by successfully enabling sntrup connections in popular web servers, such as nginx and Apache httpd, and other applications, without changes to their sources or their binary distributions.

consumer hardware as the platform, to simulate a small office setup.⁶

To exercise full control over the sampling process, we developed a small (about 300 LOC) TLS client built directly on top of libssl (see Appendix D for a discussion about in-browser benchmarks). Referring to the diagram in Figure 3, the end-to-end benchmark replaces epiphany with this new program, that we dubbed tls_timer. In its main loop, tls_timer records a timestamp, sequentially performs a predetermined number of TLS connections, then records a second timestamp, returning the elapsed wall-clock time. In the above loop, for each connection, it performs a full TLS 1.3 handshake. Then, the client properly shuts down the connection, without sending any application data. Hence, the total elapsed time measured by the client covers the computation time required by client and server to generate and parse the content of the exchanged messages. It also includes the time spent due to transit of packets over the network, and through userland/kernelspace transitions. In particular, with respect to cryptographic computations, during the benchmark the client repeatedly performs Keygen () and Decapsulate () for the ephemeral key exchange, and RSA-2048 signature verifications to validate the identity of the server against its certificate. During the client-measured interval, the server respectively performs Encapsulate() for the ephemeral key exchange, and RSA-2048 signature generation for authentication.

As a baseline for comparisons, we used tls_timer to analogously measure the performance of TLS handshakes using the most popular TLS 1.3 groups for key exchange: namely, X25519 and P-256, in their respective ASM-optimized implementations. These are the fastest software implementations of TLS 1.3 key-exchange groups shipped in OpenSSL 1.1.1k, and are widely deployed in production. For these groups, computation on the client and server differs from the description above exclusively on the ephemeral key exchange, as both sides perform their respective NIKE <code>Keygen()</code> and <code>Derive()</code> operations instead of the listed post-quantum KEM operations, as summarized in Figure 1.

On the server side tls_timer connects to an instance of stunnel, configured as described above. Technically stunnel is itself connected to an apache2 HTTP daemon serving static content on the same host, but as tls_server does not send any application data, the connection between stunnel and apache2 is short-lived and does not carry data. Finally, to minimize noise in the measurements, we disabled frequency scaling and Turbo Boost on both platforms, terminated most concurrent services and processes on the client and the server, and isolated one physical core exclusively to each

benchmark process (i.e., tls_timer, stunnel and apache2) to avoid biases due to CPU contention.

Figure 5 visualizes our experimental results as cumulative distributions for each tested group. The results show that, in our implementation, both the recommended sntrup761 parameter set and the higher security sntrup857 consistently achieve more connections per second than the optimized implementations of pre-quantum alternatives currently deployed at large.

One should not conclude that sntrup761 and sntrup857 cost less than ECC overall. The unloaded high-bandwidth network of our experimental environment masks the higher communication costs of the lattice cryptosystems, whereas reasonable estimates of communication costs (see generally Appendix B) say that every lattice system costs more than ECC. Nevertheless, our results show that, in terms of computational costs, we achieve new records when compared with the fastest implementations of TLS 1.3 key-exchange groups included in OpenSSL 1.1.1k, while providing higher pre-quantum security levels and much higher post-quantum security levels against all known attacks. This significantly reduces the total sntrup* costs, in effect assigning higher decision-making weight to size and, most importantly, security.

5 Conclusion

NIST's ongoing Post-Quantum Cryptography Standardization Project poses significant challenges to the cryptology, applied cryptography, and system security research communities, to name a few. These challenges span both the academic and industry arenas. Our work contributes to solving these challenges in two main directions. (1) In Section 3, we propose software optimizations for sntrup, from fast SIMD arithmetic at the lowest level to efficient amortized batch key generation at the highest level. These are an essential part of our new libsntrup761 and libsntrup857 libraries. (2) In Section 4, we demonstrate how to realize these gains from libsntrup* by developing engNTRU, a dynamicallyloadable OpenSSL ENGINE. We transparently expose it to the application layer through a light fork of OpenSSL, augmented with sntrup support in TLS 1.3 cipher suites. Our experiments reach the Gnome Web (epiphany) browser on the client side and stunnel as a TLS terminator on the server side—both with no source-code changes. Finally, our end-toend macrobenchmarks combine (1) and (2) to achieve more TLS 1.3 handshakes per second than any software included in OpenSSL.

CECPQ1 and CECPQ2 were important proof-of-concept experiments regarding the integration of post-quantum algorithms into selected browser and TLS implementations, but those experiments suffered from poor reproducibility: the capabilities and telemetry are only available to major industry players like Google and Cloudflare, so the cryptographic primitive choice and optimization techniques were dictated

⁶The client side is hosted on an Intel Core i7-6700 workstation, running Ubuntu 20.04.2 with Linux 5.4.0, while the server side is hosted on an AMD Ryzen 7 2700X workstation, running Ubuntu 18.04.5 with Linux 5.4.0. Both peers directly connect to the same Gigabit Ethernet L2 switch via their embedded Gigabit Ethernet NICs.

by them as well. Our work demonstrates that establishing a research environment to provide reproducible results is not only feasible, but achievable with a reasonable workload distribution, using new TLS software-layering techniques to minimize complexity at the architecture and system levels.

Availability. In support of Open Science, we provide several free and open-source software (FOSS) contributions and research artifacts. We released libsntrup761, libsntrup857, engNTRU, and tls_timer as FOSS. We also contributed our FOSS implementations of enc and dec to SU-PERCOP; its API does not support batch keygen at this time. Lastly, we published our OpenSSL patches and a detailed, step-by-step tutorial to reproduce our full experiment stack.

Acknowledgments. This work was funded by the Deutsche Forschungsgemeinschaft (DFG, German Research Foundation) as part of the Excellence Strategy of the German Federal and State Governments—EXC 2092 CASA—390781972 "Cyber Security in the Age of Large-Scale Adversaries"; by the U.S. National Science Foundation under grant 1913167; by the Cisco University Research Program; and by the European Research Council (ERC) under the European Union's Horizon 2020 research and innovation programme (grant agreement No 804476). "Any opinions, findings, and conclusions or recommendations expressed in this material are those of the author(s) and do not necessarily reflect the views of the National Science Foundation" (or other funding agencies).

The tls_timer icon used in Figure 4 is licensed under CC-BY and created by Tomas Knopp for thenounproject.com. All product names, logos, brands and trademarks are property of their respective owners.

The scientific colour map *batlow* [19] is used in this study to prevent visual distortion of the data and exclusion of readers with colour-vision deficiencies [20].

Metadata. Date: 2021.10.06. Permanent ID of this document: a8f6fc35a5dc11da1f125b9f5225d2a9c4c5b08b.

References

- [1] G. Alagic, J. Alperin-Sheriff, D. Apon, D. Cooper, Q. Dang, Y.-K. Liu, C. Miller, D. Moody, R. Peralta, R. Perlner, A. Robinson, and D. Smith-Tone. Status report on the second round of the NIST Post-Quantum Cryptography Standardization Process, 2020. https://csrc.nist.gov/publications/detail/nistir/8309/final.
- [2] E. Alkim, L. Ducas, T. Pöppelmann, and P. Schwabe. Post-quantum key exchange A new hope. In *USENIX Security* 2016, pages 327–343, 2016.
- [3] E. Alkim, D. Y.-L. Cheng, C.-M. M. Chung, H. Evkan, L. W.-L. Huang, V. Hwang, C.-L. T. Li, R. Niederhagen, C.-J. Shih, J. Wälde, and B.-Y. Yang. Polynomial multiplication in NTRU Prime: Comparison of optimization strategies on Cortex-M4. *TCHES*, 2021(1):217–238, 2021.

- [4] R. Avanzi, J. Bos, L. Ducas, E. Kiltz, T. Lepoint, V. Lyubashevsky, J. M. Schanck, P. Schwabe, G. Seiler, and D. Stehlé. CRYSTALS-Kyber: algorithm specifications and supporting documentation, 2020. https://csrc.nist.gov/projects/ post-quantum-cryptography/round-3-submissions.
- [5] A. Basso, J. M. B. Mera, J.-P. D'Anvers, A. Karmakar, S. S. Roy, M. V. Beirendonck, and F. Vercauteren. SABER: Mod-LWR based KEM (round 3 submission), 2020. https://csrc.nist.gov/projects/post-quantum-cryptography/round-3-submissions.
- [6] M. Bellare, H. Davis, and F. Günther. Separate your domains: NIST PQC KEMs, oracle cloning and read-only in-differentiability. In *EUROCRYPT 2020*, pages 3–32, 2020. https://eprint.iacr.org/2020/241.
- [7] D. J. Bernstein. Multidigit multiplication for mathematicians, 2001. http://cr.yp.to/papers.html#m3.
- [8] D. J. Bernstein. Batch binary Edwards. In S. Halevi, editor, CRYPTO 2009, volume 5677 of Lecture Notes in Computer Science, pages 317–336. Springer, 2009.
- [9] D. J. Bernstein and T. Lange. Crypto horror stories, 2020. https://hyperelliptic.org/tanja/vortraege/ 20200206-horror.pdf.
- [10] D. J. Bernstein and T. Lange. eBACS: ECRYPT benchmarking of cryptographic systems, 2021. https://bench.cr.yp.to, accessed 28 May 2021.
- [11] D. J. Bernstein and B. Yang. Fast constant-time gcd computation and modular inversion. *TCHES*, 2019(3):340–398, 2019
- [12] D. J. Bernstein, B. B. Brumley, M.-S. Chen, C. Chuengsatiansup, T. Lange, A. Marotzke, B.-Y. Peng, N. Tuveri, C. van Vredendaal, and B.-Y. Yang. NTRU Prime: round 3, 2020. https://csrc.nist.gov/projects/post-quantum-cryptography/round-3-submissions.
- [13] J. Biasse and F. Song. Efficient quantum algorithms for computing class groups and solving the principal ideal problem in arbitrary degree number fields. In SODA 2016, pages 893–902, 2016.
- [14] N. Bindel, J. Brendel, M. Fischlin, B. Goncalves, and D. Stebila. Hybrid key encapsulation mechanisms and authenticated key exchange. In *PQCrypto 2019*, pages 206–226. Springer, 2019.
- [15] B. B. Brumley, S. ul Hassan, A. Shaindlin, N. Tuveri, and K. Vuojärvi. Batch binary Weierstrass. In *LATINCRYPT*, pages 364–384. Springer, 2019.
- [16] J. Carmack. Latency mitigation strategies, 2013. https://web.archive.org/web/20130225013015/ www.altdevblogaday.com/2013/02/22/latencymitigation-strategies/.
- [17] C. Chen, O. Danba, J. Hoffstein, A. Hulsing, J. Rijneveld, J. M. Schanck, T. Saito, P. Schwabe, W. Whyte, T. Yamakawa, K. Xagawa, and Z. Zhang. NTRU: algorithm specifications and supporting documentation, 2020. https://csrc.nist.gov/projects/post-quantum-cryptography/round-3-submissions.
- [18] C. M. Chung, V. Hwang, M. J. Kannwischer, G. Seiler, C. Shih, and B. Yang. NTT multiplication for NTT-unfriendly rings: New speed records for Saber and NTRU on Cortex-M4 and AVX2. TCHES, 2021(2):159–188, 2021.
- [19] F. Crameri. Scientific colour maps, February 2021. https://doi.org/10.5281/zenodo.4491293.

⁷https://opensslntru.cr.yp.to

- [20] F. Crameri, G. E. Shephard, and P. J. Heron. The misuse of colour in science communication. *Nature Communications*, 11 (1):5444, Oct 2020.
- [21] A. Fog. Instruction tables: Lists of instruction latencies, throughputs and micro-operation breakdowns for Intel, AMD and VIA CPUs. Technical University of Denmark, March 2021. https://www.agner.org/optimize/instruction_tables.pdf, accessed 22 March 2021.
- [22] M. Kannwischer, J. Rijneveld, P. Schwabe, D. Stebila, and T. Wiggers. PQClean: clean, portable, tested implementations of postquantum cryptography, 2021. https://github.com/pgclean/pgclean.
- [23] A. J. Menezes, S. A. Vanstone, and P. C. V. Oorschot. *Hand-book of Applied Cryptography*. CRC Press, Inc., USA, 1st edition, 1996.
- [24] P. Montgomery. Speeding the Pollard and elliptic curve methods of factorization. *Math. Comp.*, 48:243–264, 1987.
- [25] P. L. Montgomery. Modular multiplication without trial division. *Math. Comp.*, 44:519–521, 1985.
- [26] NIST. Guidelines for submitting tweaks for third round finalists and candidates, 2020. https://csrc.nist.gov/CSRC/media/Projects/post-quantum-cryptography/documents/round-3/guidelines-for-sumbitting-tweaks-third-round.pdf.
- [27] NIST PQC team. Guidelines for submitting tweaks for Third Round Finalists and Candidates, 2020. https://groups.google.com/a/list.nist.gov/g/pqc-forum/c/LPuZKGNyQJ0/m/O6UBanYbDAAJ.
- [28] H. Nussbaumer. Fast polynomial transform algorithms for digital convolution. *IEEE ASSP*, 28:205–215, 1980.
- [29] C. Paquin, D. Stebila, and G. Tamvada. Benchmarking post-quantum cryptography in TLS. In *PQCrypto*, pages 72–91. Springer, 2020.
- [30] M. Püschel, J. M. F. Moura, J. R. Johnson, D. A. Padua, M. M. Veloso, B. Singer, J. Xiong, F. Franchetti, A. Gacic, Y. Voronenko, K. Chen, R. W. Johnson, and N. Rizzolo. SPIRAL: code generation for DSP transforms. *Proc. IEEE*, 93(2):232–275, 2005.
- [31] A. Schönhage. Schnelle Multiplikation von Polynomen über Körpern der Charakteristik 2. Acta Inf., 7(4):395–398, December 1977.
- [32] P. Schwabe, D. Stebila, and T. Wiggers. Post-quantum TLS without handshake signatures. In ACM CCS, pages 1461–1480. ACM, 2020.
- [33] H. Shacham and D. Boneh. Improving SSL handshake performance via batching. In *CT-RSA 2001*, page 28–43, 2001. https://hovav.net/ucsd/papers/sb01.html.
- [34] D. Stebila and M. Mosca. Post-quantum key exchange for the Internet and the Open Quantum Safe project. In *SAC*, pages 14–37. Springer, 2016.
- [35] D. Stebila, S. Fluhrer, and S. Gueron. Hybrid key exchange in TLS 1.3, April 2021. https://datatracker.ietf.org/ doc/html/draft-ietf-tls-hybrid-design-02.
- [36] N. Tuveri and B. B. Brumley. Start your ENGINEs: Dynamically loadable contemporary crypto. In *SecDev*, pages 4–19.
- [37] H. S. Warren. *Hacker's Delight*. Addison-Wesley Professional, 2nd edition, 2012.

A Further improvements in NTRU Prime software

This paper emphasizes a big speedup in sntrup key generation, and new software layers integrating this speedup into TLS software. The speedup relies on changing the keygeneration API to generate many keys at once, and providing one key at a time on top of this requires maintaining state, which is enabled by the new software layers.

This appendix describes other ways that we have improved the NTRU Prime software *without* changing the API. The software was already heavily tuned before our work, but some further streamlining turned out to be possible, for example reducing sntrup761 enc from 48892 cycles to 46914 cycles and reducing dec from 59404 cycles to 56241 cycles. More important than these quantitative speedups is the software engineering: we considerably simplified the preexisting optimized code base for NTRU Prime, especially with the new NTT compiler described below.

Review of NTRU Prime options. The NTRU Prime proposal specifies various lattice dimensions. Round-1 NTRU Prime specified only dimension 761. Round-2 NTRU Prime specified dimensions 653, 761, and 857. Round-3 NTRU Prime—which appeared after our first announcement of the OpenSSLNTRU results—also specified 953, 1013, and 1277.

NTRU Prime specifies two cryptosystems: Streamlined NTRU Prime (sntrup), an example of Quotient NTRU, and NTRU LPRime (ntrulpr), an example of Product NTRU. For example, dimension 761 has both sntrup761 and ntrulpr761. The two cryptosystems are almost identical in key sizes, ciphertext sizes, and Core-SVP security. The ntrulpr cryptosystems avoid the Quotient NTRU inversions and have much faster keygen than sntrup, but they have slower enc and slower dec than sntrup.

Preexisting AVX2-optimized software. The official NTRU Prime "optimized C software" uses Intel AVX2 instructions and supports dimensions 653, 761, 857. Some of the code is shared across sizes except for compile-time selection of q etc. There is less sharing of the multiplier code across sizes: dimensions 653 and 761 use mult 768.c, which uses size-512 NTTs to multiply 768-coefficient polynomials; dimension 857 uses mult1024.c, which uses size-512 NTTs to multiply 1024-coefficient polynomials. An underlying ntt.c is shared for computing size-512 NTTs, and the same NTT code is used for each of the NTT-friendly primes $r \in \{7681, 10753\}$, but multiplication algorithms vary between mult768.c and mult1024.c: for example, mult768.c uses "Good's trick" to reduce a size-1536 NTT to 3 size-512 NTTs, taking advantage of 3 being odd, while mult 1024.c uses a more complicated method to reduce a size-2048 NTT to 4 size-512 NTTs. The NTT API allows these 3 or 4 independent size-512 NTTs to be computed with one function call, reducing per-call overheads and also reducing the store-to-load-forwarding overheads in crossing NTT layers.

Improvements. We first built a tool to regenerate 653, 761, and 857 in the optimized C implementation from a merged code base. We then added support for 953, 1013, and 1277, which in previous work had only reference code. This meant, among other things, building a new mult1280.c to reduce a size-2560 NTT to 5 size-512 NTTs. Good's trick is applicable here since 5 is odd, but we were faced with a new mini-optimization problem regarding the number of AVX2 instructions needed for 5-coefficient polynomial multiplications modulo r. The best solution we found uses 15 modular multiplications, 2 extra reductions, and 34 additions/subtractions.

We then built a new tool to compile concise descriptions of NTT strategies into optimized NTT software. This tool is analogous to SPIRAL [30], but handles the extra complications of NTTs compared to floating-point FFTs, notably the requirement of tracking ranges of intermediate quantities so as to avoid overflows. Note that one should not confuse automated generation of NTTs with automated generation of multipliers; it remains challenging to automate code generation for the type of multipliers that we consider in Section 3.

Armed with this tool, we searched for efficient size-512 NTT strategies to replace the previous ntt.c. We found a fully vectorizable strategy that avoids all overflows for both r=7681 and r=10753; uses just 6656 16-bit multiplications; uses just 6976 16-bit additions (counting subtractions as additions); stores data only every 3 NTT layers; and has only 4 layers of permutation instructions. To put this in perspective, if each of the 9 NTT layers had 256 modular multiplications, 512 additions, and zero extra modular reductions, then in total there would be 6912 16-bit multiplications and 6912 16-bit additions, since each modular multiplication costs 3 16-bit multiplications and 1 16-bit addition.

B Comparing ntruhrss

CECPQ2's ntruhrss701 keygen, like OpenSSLNTRU's sntrup761/sntrup857 keygen, is bottlenecked by inversion. Conceptually, everything this paper does for sntrup can also be done for ntruhrss, starting with converting a batch of 32 ntruhrss inversions into 1 inversion plus 93 multiplications. This appendix explains two factors making this strategy less attractive for ntruhrss compared to sntrup.

First, a reasonable estimate, based on a close look at the underlying algorithms, is that there would be only about a $2\times$ speedup from ntruhrss keygen to batched ntruhrss keygen, much less than the speedup we achieve for sntrup.

The reason is as follows. Unbatched keygen is bottlenecked by inversion, and ntruhrss exploits one of its design decisions—a power-of-2 modulus, which sntrup avoids because of security concerns—for a specialized type of inversion algorithm, a "Hensel lift". Batched keygen is instead bottlenecked by multiplication, and benefits much less from a power-of-2 modulus. The Hensel speedup would still be measurable inside the occasional inversion, but batch size 32 compresses this speedup by a factor 32. One can see *some* speedup from sntrup761 to ntruhrss701 in multiplications (because of the modulus and the lower ntruhrss701 security level), but the ultimate difference in keygen speeds will be an order of magnitude smaller than the difference in keygen speeds before this paper.

Second, the network-traffic-vs.-security-level trade-off is worse for ntruhrss than for sntrup. For example, Table 1 shows that ntruhrss701 sends 3.6% more traffic than sntrup761, despite having only 89% of the security level (Core-SVP 2¹³⁶ vs. 2¹⁵³).

An existing cost model estimates that 1000 CPU cycles have the same cost as communicating a byte of data: e.g., a quad-core 3GHz server has the same cost as a 100Mbps Internet connection. An easy calculation from Table 1 concludes that higher-security sntrup761 would still cost 1.8% below ntruhrss701 in this model even after a 2× speedup in ntruhrss701 keygen. Making ntruhrss competitive with sntrup, accounting for the security level, would require not just this speedup but also focusing on environments where communication is more than 10× cheaper.

C Barrett reduction correctness

Recalling Section 3.1.1, Barrett reduction estimates g/f_i as $h = \lfloor g/f_i \rfloor$. Then it calculates the remainder as $r = g - g \cdot \lfloor g/f_i \rfloor \cdot f_i$. We compute the difference between $(g/f_i) \cdot f_i$ and $\lfloor g/f_i \rfloor \cdot f_i$. It is the remainder r if the difference has degree less than $\deg(f_i)$.

Using the pre-computation $x^{D_g} = q_x \cdot f_i + r_x$, we have

$$g/f_i = g \cdot (x^{D_g}/f_i) \cdot 1/x^{D_g} = g \cdot (q_x - r_x/f_i) \cdot 1/x^{D_g}.$$

We compute the difference

$$(g/f_i) \cdot f_i - \lfloor g/f_i \rfloor \cdot f_i$$

$$= (g \cdot q_x/x^{D_g} - |g \cdot q_x/x^{D_g}|) \cdot f_i - g(r_x/f_i) f_i/x^{D_g}.$$
(3)

Define $h = \lfloor g \cdot q_x/x^{D_g} \rfloor = \lfloor g/f_i \rfloor$ and $l = g \cdot q_x/x^{D_g} - h$. The term $(g \cdot q_x/x^{D_g} - \lfloor g \cdot q_x/x^{D_g} \rfloor) \cdot f_i = l \cdot f_i$ in Equation 3 has degree less than $\deg(f_i)$. The other term $g(r_x/f_i)f_i/x^{D_g}$ also has degree less than $\deg(f_i)$, since $\deg(g) < D_g$ and $\deg(r_x) < \deg(f_i)$.

D More on benchmarks

Batch key-generation microbenchmarks. Table 3 shows the performance and key pair storage of BatchKeyGen regarding various batch sizes *n*.

In-browser handshake macrobenchmarks. Section 4.4 described how we developed tls_timer, a dedicated handshake benchmarking client, to measure the end-to-end performance of OpenSSLNTRU. The need to fully control the sampling

amortized cost [†] 778 218 438714 295 150 229 429 180 863 164 260 152 737 147 82	Table 3.1 Chormanice of Batterney gen regarding various batter sizes n.									
Sntrup653 Iatency [†] 778 218 877 428 1180 600 1835 432 2893 808 5256 300 9775 160 1892 1030		n	1	2	4	8	16	32	64	128
Sntrup653 Key pair storage [‡] 2512 5024 10048 20096 40192 80384 160768 321536 10048 20096 321536 1265056 1416208 1834248 2578812 4093040 6931748 12875024 24729875 1265056 1416208 1834248 2578812 4093040 6931748 12875024 24729875 10048 20096 40192 80384 160768 321536	ant nun (E)	amortized cost [†]	778218	438714	295 150	229429	180863	164260	152737	147 821
Rey pair storage* 2512 5024 10048 20096 40192 80384 160768 321536		latency [†]	778218	877 428	1180600	1835432	2893808	5256300	9775160	18921036
$ \begin{array}{ c c c c c c c c c c c c c c c c c c c$	SHCLup000	key pair storage‡	2512	5024	10048	20096	40 192	80384	160768	321 536
$ \begin{array}{ c c c c c c c c c c c c c c c c c c c$		memory footprint ^{‡*}	30432	36 184	54808	65432	85880	127672	211480	378 424
key pair storage [‡] 2921 5842 11684 23368 46736 93472 186944 373888 memory footprint ^{‡*} 117200* 38608 58040 70456 94584 143288 240536 435512 amortized cost [†] 1265056 708104 458562 322352 255815 216618 201173 193203 193203 24729872 24	sntrup761	amortized cost [†]	819332	567 996	351329	242 043	181274	156317	147 809	141 411
key pair storage* 2921 5842 11684 23368 46736 93472 186944 37388 memory footprint** 117200* 38608 58040 70456 94584 143288 240536 435512 amortized cost* 1265056 708104 458562 322352 255815 216618 201173 193203 snt rup857 1265056 1416208 1834248 2578812 4093040 6931748 12875024 24729873		latency [†]	819332	1135992	1405316	1936340	2900380	5002124	9459748	18100592
amortized cost [†] 1265 056 708 104 458 562 322 352 255 815 216618 201 173 193 203 201 174 201 175 201		key pair storage‡	2921	5842	11684	23 368	46736	93472	186944	373 888
spt rup 857 latency [†] 1265 056 1416 208 1834 248 2578 812 4093 040 6931 748 12875 024 24729 872		memory footprint ^{‡*}	117200*	38 608	58 040	70456	94584	143 288	240536	435512
snt rup857	sntrup857	amortized cost [†]	1265056	708 104	458 562	322352	255815	216618	201 173	193 203
Sill 1903 / Issue pain storage 2221 6642 12.294 26.569 52.126 106.272 212.544 425.099		latency [†]	1265056	1416208	1834248	2578812	4093040	6931748	12875024	24729872
Key pair storage 3521 0042 13284 20308 33130 100272 212344 423088		key pair storage‡	3321	6642	13 284	26568	53 136	106272	212544	425 088
memory footprint ^{‡*} 38 648 45 520 65 176 78 840 106 392 161 216 270 912 490 330		memory footprint ^{‡*}	38 648	45 520	65 176	78840	106392	161216	270912	490336

Table 3: Performance of BatchKeyGen regarding various batch sizes n.

process with tls_timer, arose after an initial attempt to measure the end-to-end performance from within the GNOME Web browser. Specifically, we originally designed the experiment to let the browser first connect to a web server via stunnel to retrieve a static HTML page. This in turn embedded JavaScript code to open and time a number of connections in parallel to further retrieve other resources from a web server. We designed these resources to:

- have short URI to minimize application data in the client request, which length-wise is dominated by HTTP headers outside of our control;
- have randomized URI matching a "rewrite rule" on the
 web server, mapping to the same file on disk. This allows the server to cache the resource and skip repeated
 file system accesses, while preventing browser optimizations to avoid downloading the same URI repeatedly or
 concurrently;
- be short, comment-only, JavaScript files, to minimize transferred application data from the server, and, on the browser side, the potential costs associated with parsing and rendering pipelines.

Unfortunately, this approach proved to be unfruitful, as the recorded measures were too coarse and noisy. This is mostly due to the impossibility of completely disabling caching on the browser through the JavaScript API and developer options, delayed multiplexing of several HTTP requests over a single TLS connection, ignored session keep-alive settings, and, possibly, the effect of intentionally degraded clock measurements when running JavaScript code fetched from a remote origin.

E OpenSSL: software architecture

Section 4.1 details the part of our contributions consisting of a set of patches that applies to the source code of OpenSSL 1.1.1. We designed our patches to provide

full API and ABI compatibility with binary distributions of OpenSSL 1.1.1, while transparently enabling linking applications to perform post-quantum key exchanges in TLS 1.3 handshakes. The description of details of our contribution relies on various technical concepts regarding OpenSSL; this appendix reviews this background.

Illustrated in Figure 4, as a library to build external applications, OpenSSL is divided into two software libraries, namely liberypto and libssl. The former provides cryptographic primitives and a set of utilities to handle cryptographic objects. The latter implements support for TLS 1.3 and other protocols, deferring all cryptographic operations and manipulation of cryptographic objects to liberypto.

Due to its legacy, libcrypto exposes a wide programming interface to users of the library, offering different levels of abstraction. Currently, the recommended API for external applications and libraries (including libssl) to perform most cryptographic operations is the EVP API. See https://www.openssl.org/docs/manl.1.1/man7/evp.html.

The EVP API, especially for public key cryptography, offers a high degree of *crypto agility*. It defines abstract cryptographic key objects, and functions that operates on them, in terms of generic operations (e.g., EVP_PKEY_encrypt()/EVP_PKEY_decrypt()). This lets the libcrypto framework pick the algorithm matching the key type and the best implementation for the application platform. Using the API appropriately, a developer can write code that is oblivious to algorithm selection. That is, leaving algorithm adoption choices to system policies in configuration files, or in the creation of the serialized key objects fed to libcrypto.

In this work, we patch libssl to support the negotiation of KEM groups over TLS 1.3, mapping KEM operations over the existing EVP API. The API itself does not include abstractions for the <code>Encapsulate()</code> and <code>Decapsulate()</code> KEM primitives.

^{† (}Haswell cycle). † (Byte). * Benchmark with 'valgrind --tool=massif --stacks=yes'.

^{*} The implementation uses the 'jump-div-step' optimization in [11], consuming more stack space.